



# **BUILDING THE ULTIMATE RANGE.**

Ever since JCB was founded by Joseph Cyril Bamford in a small garage in Staffordshire in 1945, innovation has driven our machines and our thinking. Of course we've grown since then – to employ over 10,000 people across 4 continents – but innovation remains at the heart of everything we do.

### A history of innovation

We've been innovating since day one, and we've always cultivated a uniquely fearless approach to design. Indeed, we've invented whole new genres of machinery – the backhoe loader and the telehandler for example – and revolutionised others like the tractor or skid steer loader.

### The best backup in the business

A key component of any JCB machine is peerless backup and support: our 2,000-strong global dealership and service network keeps the customer at the centre of everything we do, in over 150 countries worldwide. Our World Parts Centre, meanwhile, aims to deliver anywhere on earth within 24 hours.

### Success by the million

Every JCB is designed and built to offer ultimate productivity, durability, efficiency, safety, comfort and reliability, so it's perhaps not surprising that we've just built our millionth machine. As you'd expect from such an innovative company though, we won't be resting on our laurels.





# **OVER SIXTY YEARS AND COUNTING.**

AT MORE THAN SIXTY YEARS OF AGE,
JCB'S ICONIC BACKHOE LOADER IS JUST
AS FRESH AND INNOVATIVE TODAY AS IT
WAS WHEN IT WAS FIRST CONCEIVED.
BACK THEN, COMPANY FOUNDER JOSEPH
CYRIL BAMFORD INVENTED THE ENTIRE
BACKHOE LOADER CONCEPT WHEN HE
COMBINED A LIGHTWEIGHT BACKHOE
WITH A TRACTOR LOADER. FOR THE FIRST
TIME, A SINGLE MACHINE COMBINED A
FRONT SHOVEL AND REAR EXCAVATOR ARM.









THE 50'S. The JCB MKI Major Loader.

THE 60'S. The JCB I.

THE 70'S. The JCB 3CIII.

## The world's first... and still the best.

Throughout the intervening years, JCB has continued to improve on this basic concept by using innovative thinking and advanced engineering principles. In the process, many of our innovations have become industry-standard features. Like four-wheel drive, for example, as well as extending dippers, torque converter drive, powershift transmissions, all-wheel steer, sideshift chassis, powerslide, and skid steer.

As a direct result of our innovative thinking and pioneering spirit, our backhoe loader range has led the world in terms of both features and sales. Today, we're the biggest-selling backhoe manufacturer on the planet, and have been for decades.

## An innovative future.

We recognise that a large part of our success is down to the fact that we listen to what our customers want. And we'll be continuing this trend, always striving to build the most productive, dependable and efficient machines that technology will allow. In an increasingly tough market, we're already attaching particular importance to versatility, residuals and fuel efficiency, all of which you'll find in abundance on this latest range of backhoe loaders.











THE 80'S. The JCB 3CX.

THE 90'S. The JCB 3CX Sitemaster.

THE 00'S. The JCB 3CX Eco.

THE FUTURE?

# ICX BACKHOE LOADER.

### 3. End to end

A swivel seat allows operators to face either the loader or the excavator end, offering more versatility than a conventional skid steer.

## 4. Boom and dipper

We've designed the TCX with an equal-length boom and dipper. This makes for maximum trench length and minimal machine repositioning.



# 5. Agile performance

This backhoe is nimble enough to manoeuvre in tight spaces and confined areas.

# 6. In the city

Supreme mobility makes this a perfect machine for working on restricted sites in city centres, like underground digs.









This backhoe is smoother, more



		ICX
Operating weight	kg	3254
Gross engine power	kW (hp)	37.3 (50)
Dig depth	ret/ext m	2.55 / 3.05
Steer mode		Skid Steer
Loader shovel breakout	kgf	2350
Maximum loader shovel capacity	$m^3$	0.28
Maximum dipper tearout	ret/ext kgf	1488
Maximum bucket tearout	kgf	2350

# **ICXT** BACKHOE LOADER.

## I. Visibly better

3. End to end

JCB

A swivel seat allows operators to face either the

loader or the excavator end, offering more

versatility than a conventional skid steer.

Great forward visibility – courtesy of a steep-nosed bonnet and front-mounted loader arms - makes operating a JCB ICXT safe and confidence-inspiring.

# 2. Higher standards of lowering

Unlike rival skid steers, the ICXT's loader offers parallel lift whether raising or lowering.

5. Agile performance

This backhoe is nimble enough to manoeuvre in tight spaces and confined areas.

## 4. Boom and dipper

We've designed the ICXT with an equal-length boom and dipper. This makes for maximum trench length and minimal machine repositioning. Optional Extradig allows for excellent ground reach and greater dig depth.

## 6. In the city

Supreme mobility makes this a perfect machine for working on restricted sites in city centres, like underground digs.











		ICXT
Operating weight	kg	4000
Gross engine power	kW (hp)	36.3 (49)
Dig depth	ret/ext m	2.55 / 3.05
Steer mode		Skid Steer
Loader shovel breakout	kgf	2350
Maximum loader shovel capacity	m <sup>3</sup>	0.28
Maximum dipper tearout	ret/ext kgf	1488
Maximum bucket tearout	kgf	2350



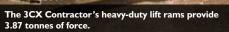














To keep operators safe even when using powered
attachments, we fit an impact-protected rear screen.

		3CX SM	3CX CONTRACTOR
Operating weight	kg	8070	8176
Gross engine power	kW (hp)	55 (74) or 68 (91)	81 (109)
Dig depth	ret/ext m	4.25 / 5.46	4.24 / 5.46
Steer mode		2WS	2WS
Loader shovel breakout	kgf	6531	6531
Maximum loader shovel capacity	m³	1.2**	1.2**
Maximum dipper tearout	ret/ext kgf	3225 / 2255	3903 / 2729
Maximum bucket tearout	kgf	6228	6228

<sup>\*</sup> GP Shovel \*\* 6-in-I Shovel



A JCB sweeper collector dramatically









		3CX POTHOLE MASTER
Operating weight	kg	8102
Gross engine power	kW (hp)	68 (91) / 81 (109)
Dig depth	m	4.24 / 5.46
Steer mode		2WS
Rear attachment		patch planer 400mm
Front attachment		fully floating sweeper collector
Dump height	m	3.23
Road speed	mph (km-h)	25 (40)

# **4CX ECO BACKHOE LOADER.**



# 4. Speed is everything

Fast and responsive cycles are guaranteed on the 4CX with an increased 165 l/min peak hydraulic flow.

## 5. Attention to detail

JCB's robot-welded single piece chassis maximises strength and minimises weight.

# 3. Durability to the Max

Our EcoMAX engine has been tried and tested to last the distance in even the harshest applications and environments.

### 6. Access all areas

Choose from three steer modes to suit every situation: two-wheel, four-wheel or crab steer.





JCB's new multi-functional instrument control panel can provide current and average fuel consumption.





Ideal for any application, from road-building to
house-building, waste recycling and landscaping.

		4CX ECO SM	4CN
Operating weight	kg	8599	8660
Gross engine power	kW (hp)	81 (109)	81 (109)
Dig depth	ret/ext m	5.53	5.19
Steer mode		4WS	4WS
Loader shovel breakout	kgf	6590	6590
Maximum loader shovel capacity	$m^3$	1.3	1.3
Maximum dipper tearout	ret/ext kgf	3903 / 2729	3893
Maximum bucket tearout	kgf	6228	6929







You can attach various loader attachments to clear up material spills quickly and easily.




The JCB Sweeper Collector is an efficient choice for keeping sites clean.









		5CX WM
Operating weight	kg	10600
Gross engine power	kW (hp)	81 (109)
Dig depth	ret/ext m	5.35 / 6.51
Steer mode		4WS
Loader shovel breakout	kgf	6590
Maximum loader shovel capacity	$m^3$	1.3
Maximum dipper tearout	ret/ext kgf	2675 / 3722
Maximum bucket tearout	kgf	6230

# ATTACHMENTS.

JCB ATTACHMENTS ARE DESIGNED TO MEET
THE EXACT REQUIREMENTS OF OUR MACHINERY
FOR OPTIMUM PRODUCTIVITY. FROM BUCKETS
TO SHOVELS, HANDHELD HYDRAULIC TOOLS,
COMPACTION EQUIPMENT AND PATCH PLANERS,
WE'VE GOT THE RIGHT ATTACHMENTS FOR
ANY JCB BACKHOE LOADER YOU CHOOSE.

For added versatility, you can use your backhoe loader as a power source for a whole range of handheld tools.











		HAMMERMASTER HMII5	HAMMERMASTER HMI66Q	HAMMERMASTER HM266Q	HAMMERMASTER HM386Q	HAMMERMASTER HM496Q	EARTH DRILL
Weight	kg	110	162	224	329	480	105 + Flight
Carrier weight	t	45	2.0 - 4.5	2.8 - 6.0	4.5 - 9.0	6.0 - 12	2.0 - 8.0
Impact energy (published)	J	1.0 - 3.5	252	376	600	850	3500 - 6000 Nm Torque
Blow rate min - max	bpm	200	1020 - 1750	840 - 1400	600 - 1380	540 - 1250	N/A

		SWEEPER COLLECTOR	PATCH PLANER	KERBMASTER	COMPACTOR	FORKS/FRAMES
Width	mm	1500 - 2400	400	N/A	305	75-125
Capacity	$m^3$	0.37 - 0.4	N/A	180 kg	N/A	I - 4 t per fork
Weight	kg	700 - 850	500	65 - 98	178	115

		GENERAL PURPOSE BUCKET	DITCH MAINTENANCE BUCKET	GENERAL PURPOSE SHOVEL	6-IN-I SHOVEL	SIDE TIP SHOVEL
Width	mm	230 - 900	1200 - 1520	1850 - 2440	1850 - 2440	1850
Capacity	$m^3$	0.028 - 0.2	0.12 - 0.18	0.45 - 1.1	0.16 - 1.3	0.62
Weight	kg	52 - 179	116 - 172	153 - 527	190 - 457	500

		RIBBED BUCKET	TAPER DITCH BUCKET	JAW BUCKET	TILTING GRADING BUCKET	SNOWBLADE
Width	mm	250 - 900	305 - 1676	24	1525	2290
Capacity	m <sup>3</sup>	0.04 - 0.12	0.06 - 0.1	0.2	0.16	N/A
Weight	kg	105 - 210	111 - 185	280	340	490

 $st\!$ Attachments suitability varies by machine model and specification.









# LIVELINK, WORK SMARTER.

LIVELINK IS AN INNOVATIVE SOFTWARE SYSTEM THAT LETS YOU MANAGE JCB MACHINES REMOTELY — ONLINE, BY EMAIL OR BY MOBILE PHONE. ACCESS EVERYTHING FROM MACHINE ALERTS TO FUEL REPORTS AND HISTORY INFORMATION, WITH ALL DATA STORED AT A SECURE CENTRE.

# **Productivity and cost benefits**

By providing information like idle time monitoring and machine fuel consumption, JCB Livelink helps reduce your fuel usage, saving money and improving productivity. Machine location information can help improve efficiency and perhaps even reduce insurance costs.





### **Maintenance benefits**

Manage machine maintenance easily – accurate hours monitoring and service alerts improve maintenance planning, while real-time location data helps you manage your fleet. Critical machine alerts and maintenance history records are also available.



# Security benefits

Livelink's real-time geofencing alerts tell you when machines move out of predetermined zones, and real-time curfew alerts inform you of unauthorised usage, straight to your mobile phone. Further benefits include real-time location information, and LiveLink has its own internal battery and aerial.





# **VALUE** ADDED.

JCB'S WORLDWIDE CUSTOMER SUPPORT IS FIRST CLASS. WHATEVER YOU NEED AND WHEREVER YOU ARE, WE'LL BE **AVAILABLE QUICKLY AND EFFICIENTLY TO HELP MAKE SURE** YOUR MACHINERY IS PERFORMING TO ITS FULL POTENTIAL.



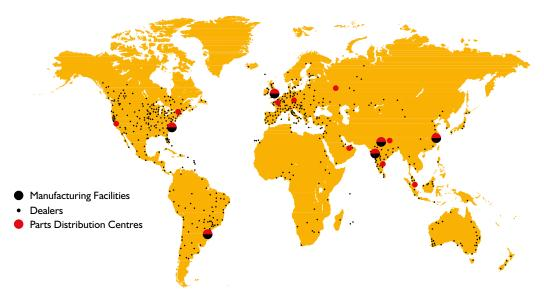




- 1 Our Technical Support Service provides instant access to factory expertise, day or night, while our Finance and Insurance teams are always on hand to provide fast, flexible, competitive quotes.
- ☐ The global network of JCB Parts Centres is another model of efficiency; with 15 regional bases, we can deliver around 95% of all parts anywhere in the world within 24 hours. Our genuine JCB parts are designed to work in perfect harmony with your machine for optimum performance and productivity.

Note: JCB LIVELINK and JCB ASSETCARE may not be available in your region, so please check with your local dealer.







ONE COMPANY, OVER 300 MACHINES.

Your nearest JCB dealer

### **BACKHOE LOADER RANGE**

JCB Sales Limited, Rocester, Staffordshire, United Kingdom STI4 5JP.
Tel: +44 (0)1889 590312 Email: salesinfo@jcb.com
Download the very latest information on this product range at: www.jcb.com

©2009 JCB Sales. All rights reserved. No part of this publication may be reproduced, stored in a retrieval system, or transmitted in any form or by any other means, electronic, mechanical, photocopying or otherwise, without prior permission from JCB Sales. All references in this publication to operating weights, sizes, capacities and other performance measurements are provided for guidance only and may vary dependant upon the exact specification of machine. They should not therefore be relied upon in relation to suitability for a particular application. Guidance and advice should always be sought from your JCB Dealer. JCB reserves the right to change specifications without notice. Illustrations and specifications shown may include optional equipment and accessories. All images are correct at time of print. The JCB logo is a registered trademark of JC Bamford Excavators Ltd.

